









## National SARS-CoV-2 Wastewater Surveillance Programme Week 35 2021 (29/08/2021—04/09/2021)

Report prepared on 08/09/2021

## **Background**

People with COVID-19/SARS-CoV-2 infection can shed the virus in their stool, which can then be detected in wastewater, making environmental surveillance of wastewater a feasible means to monitor the circulation of SARS-CoV-2, the virus that causes COVID-19 disease, in the population.

The National SARS-CoV-2 Wastewater Surveillance Programme (NWSP) has been established through a partnership with Irish Water, the National Virus Reference Laboratory (NVRL), University College Dublin (UCD), the HSE Health Protection Surveillance Centre (HPSC) and Health Intelligence Unit (HIU). Samples from 68 wastewater catchment areas across Ireland are taken on a weekly basis and analysed for the presence of SARS-CoV-2. The wastewater catchment area of Ringsend in Dublin is sampled twice a week given the size of the population it captures. These 68 wastewater catchment areas (see Figure 2) cover 80% of the population connected to public wastewater treatment facilities.

The NWSP is an additional tool in Ireland's response to COVID-19/ SARS-CoV-2. The NWSP aims to complement our case-based surveillance systems (i.e. monitoring the number of people testing positive or presenting to a healthcare provider with symptoms) through acting as an early warning system for the circulation, or an increase in the circulation, of SARS-CoV-2 in a wastewater catchment area.

Please note that stool or wastewater are not recognised sources of transmission for SARS-CoV-2. Standard hygiene measures should be used after using the toilet. <u>Guidance from the WHO</u> for water and sanitation providers recommends standard best practices, including PPE for those working in proximity to wastewater, be followed.

## Summary of results from week 35, 2021

In week 35<sup>1</sup>, 2021 SARS-CoV-2 was detected in wastewater samples from 67 of the wastewater catchment areas analysed (n=67). These results are in keeping with the high incidence rate of COVID-19 currently being seen throughout Ireland.

Please read 'Data uses' and 'Data limitations and uncertainties' in the technical notes prior to making any interpretation of the data.

<sup>&</sup>lt;sup>1</sup> Dates of epidemiological weeks are available in the technical notes and at: https://www.hpsc.ie/notifiablediseases/resources/epidemiologicalweeks/

## Overview of SARS-CoV-2 detection in wastewater in Ireland

Results are presented as the numerical value of the concentration of SARS-CoV-2 in the wastewater sample and as a descriptive category. The descriptive categories used are 'positive' when SARS-CoV-2 RNA was detected and could be quantified; 'weak positive' when SARS-CoV-2 RNA was detected but was below the quantification limit (BQL); 'undetected' when the numerical value was below the detection limit (BDL); and 'unavailable' if a result was not available because either a sample was not received or could not be fully analysed e.g. if flow data were not available. Please see the glossary and technical notes for further explanations.

In week<sup>1</sup> 35, 2021, 68 samples were received and analysed for the 67 wastewater catchment areas (Ringsend catchment area served by Ringsend wastewater treatment plant is sampled twice a week) SARS-CoV-2 RNA was detected in samples from 67 wastewater catchment areas. A sample was not received from the Carrickmacross catchment area in week 35. The number of wastewater catchment areas where SARS-CoV-2 RNA was detected has increased gradually since week 23, when it was detected in 13 wastewater catchment areas (Figure 1).

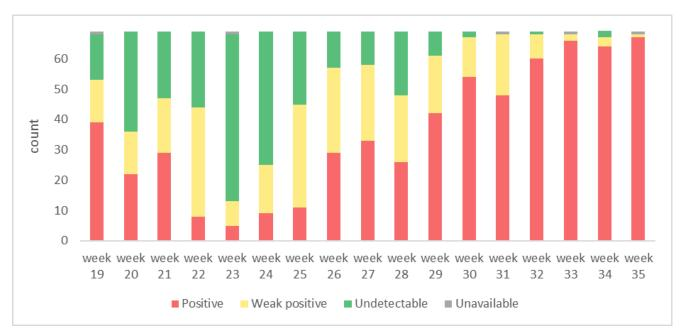


Figure 1. SARS-CoV-2 detection categories in Ireland by week, NWSP, weeks 19—35, 2021

\*Samples with an undetected result may have SARS-CoV-2 present but the amount was too low to be detected by the test. It does not mean that SARS-CoV-2 is not circulating in the wastewater catchment area of the Wastewater treatment plant (WWTP).

Table 1 and Figures 1 and 2 summarise the results from wastewater samples taken during week 35. Table 2a summarises the results by category for each wastewater catchment area during weeks 19—35, 2021 for all NWSP catchment areas except Ringsend. Results for the Ringsend catchment area is summarised separately in Table 2b as samples are taken at Ringsend biweekly.

Figure 3 summarises the SARS-CoV-2 RNA levels and 3 week moving average of those levels by wastewater catchment area each week since the start of the NWSP in week 19. Figure 4 focuses on data from the last 6 weeks.

Please note that wastewater data from different wastewater catchment areas should not be directly compared. All data are subject to ongoing validation.

 Table 1. National Wastewater Surveillance Programme sampling results by wastewater catchment area, week 35,

 2021

County	Wastewater catchment area	Sample type	Sample date	Result category^
Carlow	Carlow	Complete (composite)	30/08/2021	Positive
Carlow	Tullow	Complete (composite)	31/08/2021	Positive*
C	Cavan	Complete (composite)	30/08/2021	Positive
Cavan	Virginia	Complete (composite)	30/08/2021	Positive
CI.	Ennis North	Complete (composite)	30/08/2021 31/08/2021 30/08/2021 29/08/2021 29/08/2021 30/08/2021 30/08/2021 30/08/2021 30/08/2021 30/08/2021 30/08/2021 30/08/2021 30/08/2021 30/08/2021 31/08/2021 30/08/2021	Positive
Clare	Shannon	Complete (composite)	29/08/2021	Positive
	Ballincollig	Complete (composite)	30/08/2021	Positive
	Clonakilty	Complete (composite)	30/08/2021	Positive
	Cork City	Complete (composite)	30/08/2021	Positive
Cl·	Cork Lower Harbour	Complete (composite)	30/08/2021	Positive
Cork	Fermoy	Complete (composite)	30/08/2021	Positive
	Mallow	Complete (composite)	30/08/2021	Positive
	Midleton	Grab	30/08/2021	Positive
	Youghal	Complete (composite)	29/08/2021	Weak positive
D 1	Buncrana	Complete (composite)	31/08/2021	Positive
Donegal	Letterkenny	Unknown	31/08/2021	Positive*
	Balbriggan	Complete (composite)		Positive
Dublin	Malahide	Grab	30/08/2021	Positive*
	Portrane Donabate	Complete (composite)		Positive
Dublin	Ringsend			Positive*
	Ringsend	Complete (composite)	01/09/2021	Positive*
	Shanganagh			Positive
	Swords			Positive*
	Galway	Complete (composite) Grab Complete (composite) Unknown Complete (composite) Grab Complete (composite) Complete (composite) Complete (composite) Complete (composite)		Positive
Salway	Tuam		29/08/2021	Positive
	Killarney	Complete (composite) 2 Complete (composite) 3		Positive
Kerry	Tralee			Positive
	Athy			Positive
	Kildare			Positive*
Kildare	Lower Liffey Valley Regional Sewerage Scheme (Leixlip)			Positive*
	Upper Liffey Valley Sewerage Scheme (Osberstown)	Complete (composite)	30/08/2021	Positive
Kilkenny	Kilkenny	Complete (composite)	29/08/2021	Positive
Kilkelilly	Thomastown	Complete (composite)	29/08/2021	Positive
Lagic	Portarlington	Complete (composite)	30/08/2021	Positive*
Laois	Portlaoise		29/08/2021	Positive
Loitrins	Carrick on Shannon	Complete (composite)	31/08/2021	Positive
Leitrim	Manorhamilton	Complete (composite)	31/08/2021	Positive
Line e oi oi	Castletroy	Complete (composite) 3 Complete (composite) 3	30/08/2021	Positive
Limerick	Limerick City	Complete (composite)	30/08/2021	Positive
	Edgeworthstown	Complete (composite)	31/08/2021	Positive*
Longford	Longford			Positive
	Drogheda			Positive
Louth	Dundalk			Positive*
	Ballina		30/08/2021 30/08/2021 30/08/2021 30/08/2021 30/08/2021 31/08/2021 31/08/2021 30/08/2021	Positive
Mayo	Castlebar			Positive*

Table 1(continued). National Wastewater Surveillance Programme sampling results by wastewater catchment area, week 35, 2021

County	Wastewater catchment area	Sample type	Sample date	Result category^
Meath	Navan	Complete (composite)	30/08/2021	Positive
Meath	Trim	Complete (composite) Complete (composite) No sample/not analysed Complete (composite)	31/08/2021	Positive
Managhan	Trim Complete (composite)  Carrickmacross No sample/not analysed Complete (composite)  Birr Complete (composite)  Tullamore Complete (composite)  Monksland Complete (composite)  Roscommon Complete (composite)  Enniscrone Complete (composite)  Sligo Complete (composite)  Clonmel Complete (composite)  Nenagh Complete (composite)  Roscrea Complete (composite)  Thurles Complete (composite)  Thurles Complete (composite)  Tramore Complete (composite)		No sample/not analysed	
Monagnan	Monaghan	Complete (composite)	30/08/2021	Positive
Offelia	Birr	Complete (composite)	29/08/2021	Positive
Offaly	Tullamore	Complete (composite)	29/08/2021	Positive*
December	Monksland	Complete (composite) Complete (composite)  No sample/not analysed Complete (composite)	30/08/2021	Positive*
Roscommon	Roscommon	Complete (composite)	30/08/2021	Positive
Cli	Enniscrone Complete (co	Complete (composite)	29/08/2021	Positive*
Sligo	Sligo	Complete (composite)	31/08/2021	Positive
	Clonmel	Complete (composite)	30/08/2021	Positive
Ti	Nenagh	Complete (composite)	30/08/2021	Positive
lipperary	Roscrea	Complete (composite)	30/08/2021	Positive
	Thurles	Complete (composite)	Aposite) 31/08/2021 Positive  Aposite) 30/08/2021 Positive  Aposite) 29/08/2021 Positive  Aposite) 29/08/2021 Positive*  Aposite) 30/08/2021 Positive*  Aposite) 30/08/2021 Positive*  Aposite) 30/08/2021 Positive  Aposite) 29/08/2021 Positive  Aposite) 31/08/2021 Positive  Aposite) 31/08/2021 Positive  Aposite) 31/08/2021 Positive  Aposite) 31/08/2021 Positive  Aposite) 29/08/2021 Positive  Aposite) 31/08/2021 Positive  Aposite) 29/08/2021 Positive	
	Dungarvan	Complete (composite)	29/08/2021	Positive
Waterford	Tramore	Complete (composite)	29/08/2021	Positive
	Tullamore Complete (composite)  Monaghan Complete (composite)  Tullamore Complete (composite)  Monksland Complete (composite)  Roscommon Complete (composite)  Enniscrone Complete (composite)  Sligo Complete (composite)  Complete (composite)  Complete (composite)  Complete (composite)  Complete (composite)  Complete (composite)  Nenagh Complete (composite)  Roscrea Complete (composite)  Thurles Complete (composite)  Thurles Complete (composite)  Tramore Complete (composite)  Waterford Complete (composite)  Stmeath Athlone Complete (composite)  Mullingar Complete (composite)  Courtown Gorey Complete (composite)  Enniscorthy Complete (composite)  Complete (composite)	29/08/2021	Positive	
\\/ + + l-	Athlone	Complete (composite)  No sample/not analysed  Complete (composite)  Complete (composite)	29/08/2021	Positive
westmeatn	Mullingar	Complete (composite)	31/08/2021	Positive
	Courtown Gorey	Complete (composite)	31/08/2021	Positive
Wexford	Enniscorthy	Complete (composite)	29/08/2021	Positive
	Wexford	Complete (composite)	29/08/2021	Positive
AAC-Id	Greystones	Complete (composite)	31/08/2021	Positive
Wicklow	Wicklow	Complete (composite)	31/08/2021	Positive

<sup>^</sup> Samples with an 'undetectable' result may have SARS-CoV-2 present but the amount was too low to be detected by the test. It does not mean that SARS-CoV-2 is not circulating in the wastewater catchment area.

<sup>\*</sup> Flow rate was not available at time of reporting, the average 2020 flow rate for the wastewater plant is used to calculate result.

Table 2a. SARS-CoV-2 detections in wastewater samples by wastewater catchment area and week, NWSP, week 19 to week 35, 2021

Positive Weak positive Undetected\* Unavailable Dots indicate the result was obtained using average flow data.

<sup>\*</sup>Samples with an 'undetectable' result may have SARS-CoV-2 present but the amount was too low to be detected by the test. It does not mean that SARS-CoV-2 is not circulating in the wastewater catchment area.

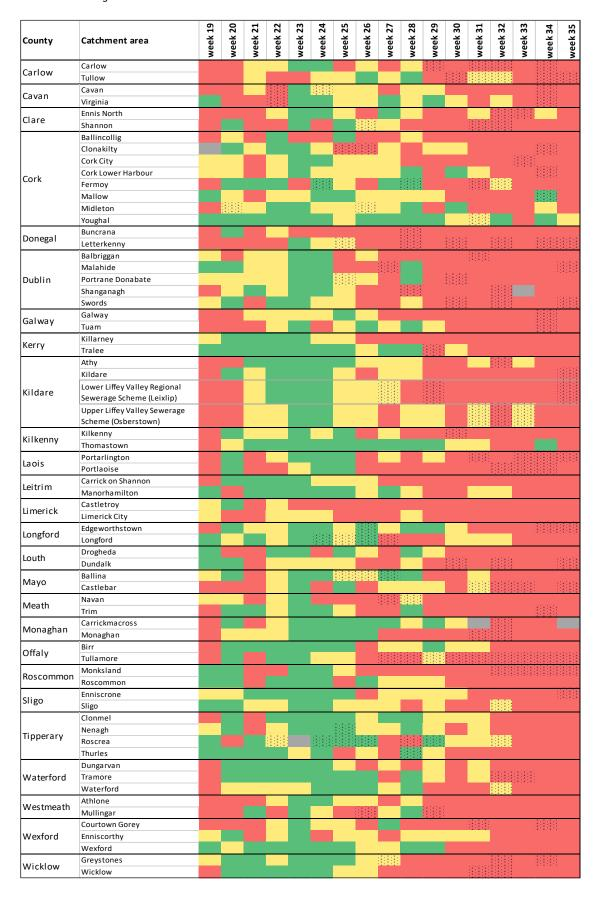


Table 2b. Biweekly results for SARS-CoV-2 detections in the Ringsend WWTP, week 19 to week 35, 2021

Week	Specimen date	Result category	Result category
19	09/05/2021		Positive*
19	12/05/2021		Positive*
20	16/05/2021		Positive
20	19/05/2021		Positive*
21	23/05/2021		Weak positive
21	26/05/2021		Undetectable
22	30/05/2021		Weak positive
22	02/06/2021		Weak positive
22	07/06/2021		Weak positive
23	09/06/2021		Undetectable
24	13/06/2021		Undetectable
24	16/06/2021		Undetectable
25	20/06/2021		Weak positive
25	23/06/2021		Weak positive
26	27/06/2021		Positive
20	30/06/2021		Positive
27	04/07/2021		Positive
27	07/07/2021		Positive
20	11/07/2021		Positive
28	14/07/2021		Weak positive
20	18/07/2021		Positive
29	21/07/2021		Weak positive
30	25/07/2021		Positive*
30	28/07/2021		Positive*
31	01/08/2021		Weak positive
31	04/08/2021		Weak positive*
22	08/08/2021		Positive*
32	11/08/2021		Positive*
22	15/08/2021		Positive*
33	18/08/2021		Positive*
2.4	22/08/2021		Positive
34	25/08/2021		Positive*
25	29/08/2021		Positive*
35	01/09/2021		Positive*

<sup>\*</sup> Flow rate was not available at time of reporting, the average 2020 flow rate for the wastewater plant is used to calculate result

Figure 2. Map showing the approximate location of wastewater catchment areas and results for SARS-CoV-2 detections during week 35, 2021.

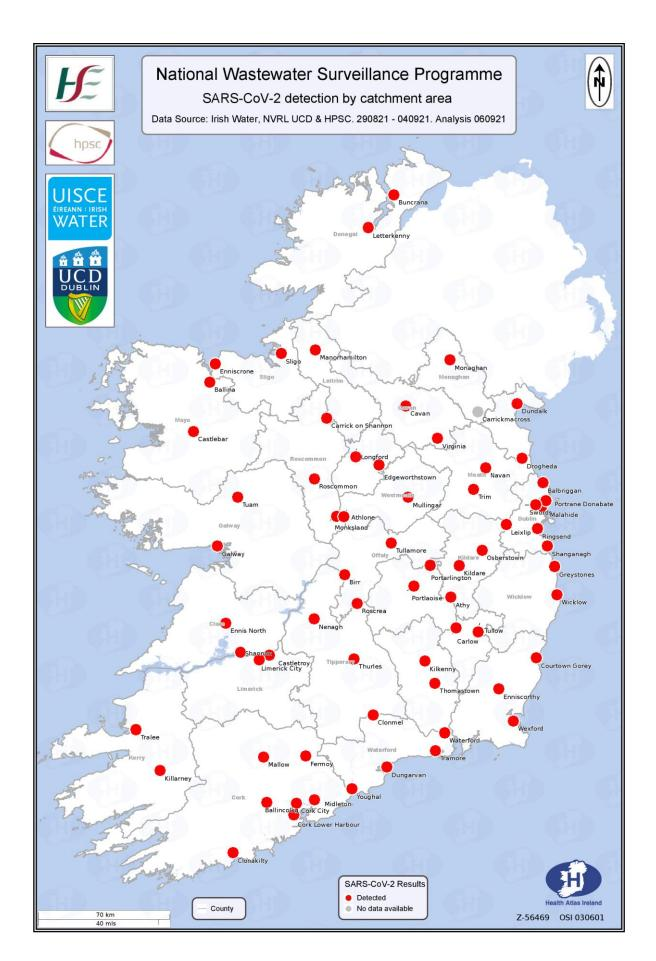


Figure 3. SARS-CoV-2 concentration by wastewater catchment area by week (grey connected line), and 3 week moving average (maroon line), NWSP, weeks 19—35, 2021




Figure 3 (continued). SARS-CoV-2 concentration by wastewater catchment area by week (grey connected line), and 3 week moving average (maroon line), NWSP, weeks 19—35, 2021

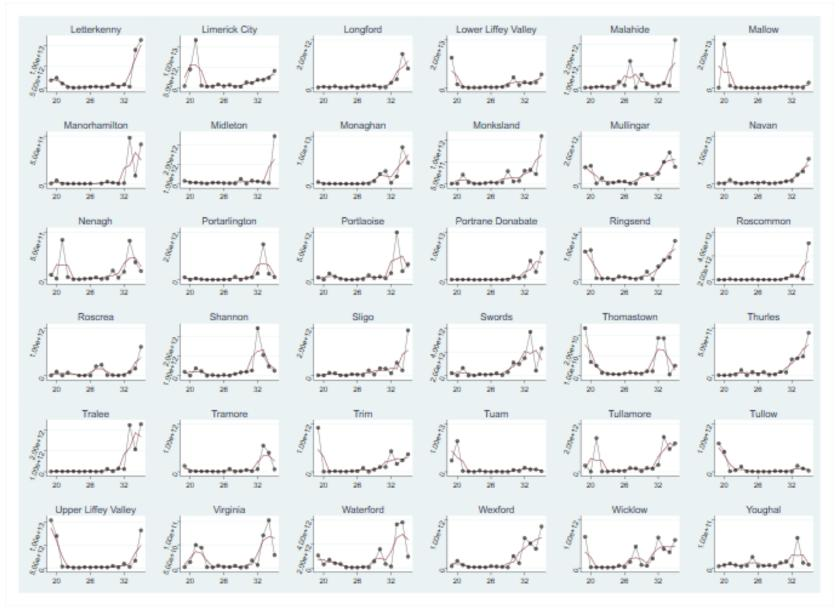


Figure 4. SARS-CoV-2 concentration by wastewater catchment area by week (grey connected line), and 3 week moving average (maroon line), NWSP, weeks 30—35, 2021

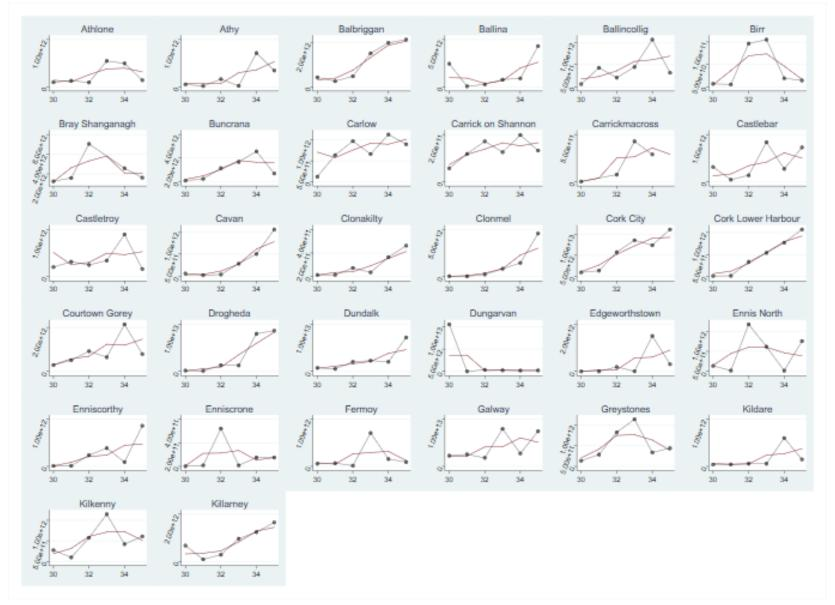


Figure 4 (continued). SARS-CoV-2 concentration by wastewater catchment area by week (grey connected line), and 3 week moving average (maroon line), NWSP, weeks 30—35, 2021

